

### Joseph Goode/Nick Eltjes win TRock 1



Joseph and Nick managed snag 11 fish to take the win at Table Rock. Their total weight was 27.97lbs.

They report that they caught all their fish on Jerks and Cranks.

First place payout was \$288 smackeroos.

Congratulations Joseph and Nick!

### **Table Rock 1 News**

### Contents

Tournament Results First Place Lake News	<b>1</b> 1
Results Continued (Places)	2
Results Continued (Places)	3
BIG BASSes Fish Facts	<b>4</b> 4
Tourney Results	5
TRock (Pictures)	6/8
Next Tournament	8
AOY 2024 Race	9
HH Sponsors	10

www.hawghawlers.com

## TRock Lake News

1988 - 2024 Celebrating 37 YEARS TRock brought 27 boats to the lake to kick off th 2024 and 36th Hawg Hawler season. (paying 7 places)

The weather was great on Saturday (mid 40s to high 70s) with blue skies. Sunday was a little cooler with mid 40s at take off and reaching highs in the mid 50s with brutal winds starting mid morning.

Water temps held steady around 56 degrees, crystal blue clear in the White and gorgeous. Water level was almost 3 ft below normal pool.

Most teams caught fish, but they were very scattered. It seemed that you needed to land on 'em to find 'em, but the fish caught were beatiful, fat and healthy.

Winning baits were: Cranks, Jerks, A-rigs and shakey heads.

I think everyone was thrilled to get back on the water and start off our season 2024.

## use photoshop a better skin tone! Me:





Corey & Don Dickerson (4th Place) Hawg Hawlers Bass Club

### **Table Rock 1**

Teacher: today we will learn how to

Girls: Wow! Finally I can get myself

No photo



Edwin Elliot/Dennis Spell (3rd Place)



Jim Romaine/Patrick Priesmeyer (5th Place)

**Table Rock 1** 



Chance & Bernell Albertson (6th Place)





**Dustin Wilson/John Steel (7th Place)** 



Hawg Hawlers Bass Club

## Hawg Hawlers Bass Club BIG BASS - es

## **BIG BASS - Tourney**

**Dennis Wilson** brought in the BIG BASS of the "T" on Saturday and weighing in at 5.42 lbs and paying out \$82. He caught it on a brown jig. Side pot was \$135.

**Congrats Dennis!** 



## **BIG BASS - Day**

Corey Dickerson brought in the BIG BASS of the Day on Sunday weighing in at 3.53 lbs and paying out \$82.

He caught it on a Shakey Head.

Congrats Corey!



### Fish Facts....

Average Weight per Fish weighed - 2.177 lb. (32 anglers weighed 127a fish)

**Fishy Facts** - 127 fish were weighed for a total of 276.50 lbs.

Fishy Facts - 46 out of 54 anglers weighed at least 1 fish.

Average # of Fish Weighed per Angler - 2.35 fish per angler (54 anglers)

There were THIRTEEN, 1 Day Limits and THREE double limits.

### Thank You....

- Rich & Kristy Harper and Dean Sullivan/Chris Waldow for being Tournament Directors.
- Kings Harbor for their accomodations and hospitality.

## www.hawghawlers.com

# 1988 - 2024 Celebrating 37 YEARS

## Hawg Hawlers Bass Club Table Deals Besults

### **Table Rock Results**

BOAT		Table Rock Results													
March   Marc	BOAT	NAME						Penalty		PLACE					
14B   INCK ELTLES			<del>1</del>					SUN	· snary						
13A   CRAIG KUHNM   3   2   12.59   8.75				•	17.20	10.77	3.73			27.97	1				
SHAMEY HEAD   SPINNERBAIT			•												
A					12.50	8.75				21.25	2				
Zero			_								_				
23A   COREY DICKERSON   2   3   4.57   14.65   3.53   19.22   4   SHAKEY HEAD     32B   DON DICKERSON   0   3   3   5.79   12.46   0.25   18.00   5   A-RIGS     38   BERNELL ALBERTSON   3   3   7.24   8.14   3.22   15.38   6   A-RIGS     38   BERNELL ALBERTSON   0   1   1   1   1   1   1     30   DON STEEL   2   1   1   2   1   1   2   1     30   AD   DON STEEL   2   1   1   2   1   2   1     30   AD   SHAWN TIBMANN   2   3   3.35   9.73   1   13.08   8     30   SHAWN TIBMANN   2   2   3   3.35   9.73   1   13.08   8     30   SHAWN TIBMANN   0   2   2   6.84   5.26   3.08   2.76   12.10   9     31   TOR STEEL   2   1   0   1   0   1   0     4A JIMI TRUEMAN   3   2   5.93   5.91   1   11.84   10     4B   MIKE ANGEL   0   1   0   1   0     4B   MIKE ANGEL   0   1   0   0   0     4B   MIKE ANGEL   0   1   0   0   0     4B   MIKE ANGEL   0   1   0   0   0     4B   ANGE ANGEL   0   1   0   0   0   0     4B   ANGE ANGEL   0   1   0   0   0   0   0     4B   ANGE ANGEL   0   1   0   0   0   0   0     4B   ANGE ANGEL   0   1   0   0   0   0   0   0     5B   DONY SRUEMMER   1   1   0   0   0   0   0   0   0     5B   DONY SRUEMMER   1   1   0   0   0   0   0   0   0     7A   SCOTT LANGANKE   2   0   5.76   0.00   3.57   0.00   3.57   0.00   0   0     7A   SCOTT LANGANKE   2   0   5.77   0.00   3.57   0.00   0   0   0     7A   SCOTT LANGANKE   2   0   5.77   0.00   3.57   0.00   0   0   0     7A   SCOTT LANGANKE   2   0   5.77   0.00   3.57   0.00   0   0   0     7A   SCOTT LANGANKE   2   0   5.77   0.00   3.57   0.00   0   0   0     7A   SCOTT LANGANKE   2   0   5.77   0.00   3.57   0.00   0   0   0     7A   SCOTT LANGANKE   2   0   5.77   0.00   3.58   0.59   0   0     7A   SCOTT LANGANKE   2   0   5.77   0.00   3.58   0.57   0.00   0   0   0     7A   SCOTT LANGANKE   2   0   0   0   0   0   0     7A   SCOTT LANGANKE   2   0   0   0   0   0   0   0     7A   SCOTT LANGANKE   2   0   0   0   0   0   0   0   0     7A   SCOTT LANGANKE   2   0   0   0   0   0   0   0   0     7A   SCOTT LANGANKE   2   0   0   0   0   0   0			1	•	8.57	12.34				20.91	3	SPINNERBAIT			
23B   DON DICKERSON   0   3   7.24   8.14   3.22   18.00   5   A-RIGS			+												
AA			2	•	4.57	14.65		3.53		19.22	4	SHAKEY HEAD			
BB   PATRICK PRIESMEYER   2   3   3   7.24   8.14   3.22   15.38   6   A-RIGS	23B	DON DICKERSON	0	3											
ACT   ACT	9A	JIM ROMAINE	1	3	5.79	12.46			0.25	18.00	<u>5</u>	A-RIGS			
BERNELL ALBERTESON   0	9B	PATRICK PRIESMEYER	2	3											
BA   DUSTIN WILSON   3	3A	CHANCE ALBERTSON	3	3	7.24	8.14	3.22			15.38	<u>6</u>	A-RIGS			
BB   JOHN STEEL	3B	BERNELL ALBERTESON	0	1											
20A SHAWN TIEMANN	8A	DUSTIN WILSON	3	0	13.34	1.63	5.42			14.97	7	BROWN JIG			
208 RICK TIEMANN	8B	JOHN STEEL	2	1							,				
173   CHRIS HIMSTEDT	20A	SHAWN TIEMANN	2	3	3.35	9.73				13.08	8				
178   EDDIE HINRICHS	20B	RICK TIEMANN	0	2											
178   EDDIE HINRICHS	17A	CHRIS HIMSTEDT	2	2	6.84	5.26	3.08	2.76		12.10	9				
AA	17B	EDDIE HINRICHS		0											
16A   MARK SVETINA	4A	JIM TRUEMAN	3	2	5.93	5.91				11.84	10				
16A   MARK SVETINA	4B	MIKE ANGELI	0	1											
168			2	3	3.75	6.41	2.13			10.16	11				
5A         MIKE JANKOWSKI         2         1         6.61         3.17         9.78         12           5B         DAVE JANKOWSKI         1         2         2         1         1         1         1         2         2         1         1         1         2         2         1         4			·												
DAVE JANKOWSKI				_	6.61	3.17				9.78	12				
12A   MYLES MIDGLEY			·												
STEVE MIDGLEY			+		5.83	3.92	3.34			9.75	13				
DEAN SULLIVAN   2   0   5.16   2.56			·		0.00										
278   CHRIS WALDOW					5.16	2.56				7.72	14				
TSA			-		0.10	2.00									
15B   TONY BRUEMMER			<del></del>		2 27	5 26				7 53	15				
26A         CODY TURPIN         3         1         6.52         2.79         2.79         2.00         7.31         16           26B         RODNEY TURGEON         1         0			·		<u> </u>	0.20		2 97		1.00	10				
26B         RODNEY TURGEON         1         0         7.13         0.00         7.13         17           7B         ADAM REEVES         1         0         3.86         2.84         6.70         18           25A         KYLE JONES         1         0         3.86         2.84         6.70         18           25B         BRENT RYAN         1         1         1         2.84         6.70         18           24A         MIKE PARMENTIER         2         0         5.71         0.00         3.57         5.71         19           24B         MICHAEL PARMENTIER         0         0         0         0         0         0         19         0         0         0         0         10         0			_		6.52	2 70			2.00	7 31	16				
7A         SCOTT LANGANKE         2         0         7.13         0.00         7.13         17           7B         ADAM REEVES         1         0         3.86         2.84         6.70         18           25B         KYLE JONES         1         0         3.86         2.84         6.70         18           25B         BRENT RYAN         1         1         2.84         6.70         18           24A         MIKE PARMENTIER         2         0         5.71         0.00         3.57         5.71         19           24B         MICHAEL PARMENTIER         0         0         0         3.58         1.95         5.53         20           19A         GARY BYRD         0         0         3.58         1.95         5.53         20           19B         GARRETT BYRD         2         1					0.02	2.13		2.13	2.00	7.01	10				
7B         ADAM REEVES         1         0         3.86         2.84         6.70         18           25B         BRENT RYAN         1         1         2.84         6.70         18           24A         MIKE PARMENTIER         2         0         5.71         0.00         3.57         5.71         19           24B         MICHAEL PARMENTIER         0         0         0         5.71         19           19A         GARY BYRD         0         0         3.58         1.95         5.53         20           19B         GARRETT BYRD         2         1         0         5.29         21           21a         CHRIS O'BRIEN         1         0         5.29         0.00         5.29         21           21b         CODY WOODARD         1         0         4.28         0.00         4.28         22           18A         STEVE KORN         1         0         4.28         0.00         4.28         22           18B         ALEX KORN         1         0         4.19         4.19         23           1B         KRISTY HARPER         0         0         0         4.19         2.4				_	7 13	0.00				7 13	17				
25A   KYLE JONES			·		7.13	0.00				7.13	17				
25B         BRENT RYAN         1         1         1         0         2.84         1         19           24A         MIKE PARMENTIER         2         0         5.71         0.00         3.57         5.71         19           24B         MICHAEL PARMENTIER         0         0         0         3.58         1.95         5.53         20           19B         GARY BYRD         0         0         3.58         1.95         5.53         20           19B         GARRETT BYRD         2         1         0         0         5.29         21           21a         CHRIS O'BRIEN         1         0         5.29         0.00         5.29         21           21b         CODY WOODARD         1         0         4.28         0.00         4.28         22           18A         STEVE KORN         1         0         4.28         0.00         4.28         22           18B         ALEX KORN         1         0         0         4.19         4.19         23           1B         KRISTY HARPER         0         0         0         3.96         24           11B         DON CREMER         0			<u> </u>	_	2 96	2 9.4				6.70	10				
24A       MIKE PARMENTIER       2       0       5.71       0.00       3.57       5.71       19         24B       MICHAEL PARMENTIER       0       0       0       3.58       1.95       5.53       20         19B       GARRETT BYRD       2       1       0       5.29       21         21a       CHRIS O'BRIEN       1       0       5.29       21         21b       CODY WOODARD       1       0       0       4.28       22         18A       STEVE KORN       1       0       4.28       0.00       4.28       22         18B       ALEX KORN       1       0       0       4.19       4.19       23         1B       KRISTY HARPER       0       0       0       3.96       24         11A       JIM COLLIER       1       1       1.86       2.10       3.96       24         11B       DON CREMER       0       0       0       2.62       25         6B       ANDY SHANDS       0       0       1.87       1.87       26					3.00	2.04		201		0.70	10				
24B       MICHAEL PARMENTIER       0        0					E 74	0.00	2 F7	2.04	<del>                                     </del>	5 74	10				
19A       GARY BYRD       0       0       3.58       1.95       5.53       20         19B       GARRETT BYRD       2       1       0       5.29       21         21a       CHRIS O'BRIEN       1       0       5.29       21         21b       CODY WOODARD       1       0       4.28       0.00       4.28       22         18A       STEVE KORN       1       0       4.28       0.00       4.28       22         18B       ALEX KORN       1       0       4.19       4.19       23         1A       RICH HARPER       0       2       0.00       4.19       4.19       23         1B       KRISTY HARPER       0       0       0       3.96       24         11A       JIM COLLIER       1       1       1.86       2.10       3.96       24         1B       DON CREMER       0       0       0       0       2.62       25         6B       ANDY SHANDS       0       0       1       0.00       1.87       1.87       26				•	5./1	0.00	3.37			5./1	19				
19B       GARRETT BYRD       2       1       0       5.29       0.00       5.29       21         21b       CODY WOODARD       1       0				_	2 50	1.05				E 52	20				
21a       CHRIS O'BRIEN       1       0       5.29       0.00       5.29       21         21b       CODY WOODARD       1       0       4.28       0.00       4.28       22         18A       STEVE KORN       1       0       4.28       0.00       4.28       22         18B       ALEX KORN       1       0       4.19       4.19       23         1A       RICH HARPER       0       0       0       4.19       4.19       23         1B       KRISTY HARPER       0       0       0       0       3.96       24         11A       JIM COLLIER       1       1       1.86       2.10       3.96       24         11B       DON CREMER       0       0       0       2.62       25         6A       GREG SHANDS       1       0       2.62       0.00       2.62       25         6B       ANDY SHANDS       0       0       1       0.00       1.87       1.87       26					3.58	1.95				5.53	20				
21b         CODY WOODARD         1         0         4.28         0.00         4.28         22           18A         STEVE KORN         1         0         4.28         0.00         4.28         22           18B         ALEX KORN         1         0         -			-		E 00	0.00				E 00	24				
18A         STEVE KORN         1         0         4.28         0.00         4.28         22           18B         ALEX KORN         1         0         -         <					5.29	0.00				5.29	<b>2</b> 7				
18B         ALEX KORN         1         0         - <td< td=""><td></td><td></td><td></td><td>-</td><td>4.00</td><td>0.00</td><td></td><td></td><td></td><td>4.55</td><td></td><td></td></td<>				-	4.00	0.00				4.55					
1A       RICH HARPER       0       2       0.00       4.19       4.19       23         1B       KRISTY HARPER       0       0       0       0       0       0         11A       JIM COLLIER       1       1       1.86       2.10       3.96       24         1B       DON CREMER       0       0       0       0       0       0         6A       GREG SHANDS       1       0       2.62       0.00       2.62       25         6B       ANDY SHANDS       0       0       1.87       1.87       26         10A       JEFF CHILDERS       0       1       0.00       1.87       1.87       26					4.28	0.00				4.28	22				
1B       KRISTY HARPER       0			<del></del>	_											
11A       JIM COLLIER       1       1       1.86       2.10       3.96       24         11B       DON CREMER       0					0.00	4.19				4.19	23				
11B         DON CREMER         0 <t< td=""><td></td><td></td><td>_</td><td></td><td></td><td></td><td></td><td></td><td></td><td></td><td></td><td></td></t<>			_												
6A     GREG SHANDS     1     0     2.62     0.00     2.62     25       6B     ANDY SHANDS     0     0     0     0     0       10A     JEFF CHILDERS     0     1     0.00     1.87     1.87     26					1.86	2.10				3.96	24				
6B         ANDY SHANDS         0 <t< td=""><td></td><td></td><td><u> </u></td><td>_</td><td></td><td></td><td></td><td></td><td></td><td></td><td></td><td></td></t<>			<u> </u>	_											
10A JEFF CHILDERS 0 1 0.00 1.87 1.87 26					2.62	0.00				2.62	25				
			0	0											
10B  SCOTT CHILDERS 0 0 0	10A	JEFF CHILDERS	0	1	0.00	1.87				1.87	26				
	10B	SCOTT CHILDERS	0	0											
22A KURT ROGERS 0 0 0.00 0.00 0.00 0.00 27	22A	KURT ROGERS	0	0	0.00	0.00				0.00	27				
22B KAREN ROGERS 0 0 0	22B	KAREN ROGERS	0	0											

Table Rock 1



















Hawg Hawlers Bass Club


## Hawg Hawlers Bass Club Table Rock 1



















Hawg Hawlers Bass Club

## Hawg Hawlers Bass Club Table Rock 1





### "Next Tourney"

### LOZ 1 - Rock Harbor Resort

Our NEXT TOURNEY is April 6-7 out of Rock Harbor Resort. (573) 374-5586 Saturday 9:00 AM - 5:00 PM / Sunday 7:00 AM - 2:00 PM

## www.hawghawlers.com


### 6

1988 - 2024 Celebrating 37 YEARS

														2024 AUY I									race					
				NUM	IBER O	F FIS	H CAU	GHT			CREEL ATT PLACEMENT POINTS									"T"	BIG	"T"	L	TOTAL				
POS	ANGLER										POINTS	POINTS										POINTS	BASS	DIR	T	POINTS		
	Total Fish>	127	0	0	0	0	0	0	0	0	381	159	56	0	0	0	0	0	0	0	0	56	9	12	3	614		
1	Joseph Goode	6									18	3	7									7				28		
2	Dennis Spell	6									18	3	5									5				26		
3	Corey Dickerson	5									15	3	4									4	4			26		
4	Nick Eltjes	5									15	3	7									7				25		
5	Craig Kuhn	5									15	3	6									6				24		
6	Jeremy Goins	5									15	3	6									6				24		
7	Chance Albertson	6									18	3	2									2				23		
8	Patrick Priesmeyer	5									15	3	3									3				21		
9	Edwin Elliot	4									12	3	5									5				20		
10	Jim Trueman	5									15	3										0				18		
11	Mark Svetina	5									15	3										0				18		
12	Shawn Tiemann	5									15	3										0				18		
13	Jim Romaine	4									12	3	3									3				18		
14	Dustin Wilson	3									9	3	1									1	5			18		
15	Don Dickerson	3									9	3	4									4	v			16		
16	Chris Himstedt	4									12	3	7									0				15		
17	Cody Turpin	4									12	3										0				15		
18	John Steel	3									9	3	1									1				13		
19	Mike Jankowski	3									9	3										0				12		
20	Myles Midgley	3									9	3										0				12		
21	Garrett Byrd	3									9	3										0				12		
22	Rich Harper	2									6	3										0		3		12		
23	Dean Sullivan	2									6	3										0		3		12		
24	Chris Waldow	2									6	3										0		3		12		
25	Dave Jankowski	2									6	3										0		J		9		
26	Scott Langanke	2									6	3										0				9		
27	Jim Collier	2									6	3										0				9		
28	Paul Bruemmer	2									6	3										0				9		
29	Rick Tiemann	2									6	3										0				9		
30	Mike Parmentier	2									6	3										0				9		
31	Brent Ryan	2									6	3										0				9		
32	Bernell Albertson	1									3	3	2									2				- 8		
33	Mike Angeli	1									3	3										0				6		
34	Greg Shands	1									3	3										0				6		
35	Adam Reeves	1									3	3										0				6		
36	Jeff Childers	1									3	3										0				6		
37	Steve Midgley	1									3	3										0				6		
38	Tony Bruemmer	1		-				-			3	3										0				6		
39	Cade Svetina	1									3	3										0				6		
40	Eddie Hinrichs	1									3	3										0				6		
41		1																				0				6		
41	Steve Korn Alex Korn	1									3	3										0				6		
43	Chris O'Brien	1										3										0						
44	Cody Woodard	1									3	3										0				6		
45	Kyle Jones	1									3	3										0				6		
46	Kyle Jones Kristy Harper	0									0	3										0		3		6		
47	, ,	1									3	3										0		3	3	3		
48	Rodney Turgeon Andy Shands	0									0	3										0			J	3		
49	Scott Childers	0									0														H	3		
50	Don Cremer	0									0	3										0				3		
51		0									0	3										0				3		
52	Gary Byrd	0																								3		
53	Curt Rodgers										0	3										0						
	Michael Parmentier	0									0	3										0				3		
54	Karen Rodgers										0	0										0				0		

## Hawg Hawlers Bass Club HH Sponsors 2023

## **Major Club Sponsors**





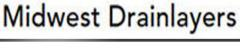




















**Please support our club sponsors**. Without their support, we would not be the awesome club that we are!

FAX: (573) 873-3582